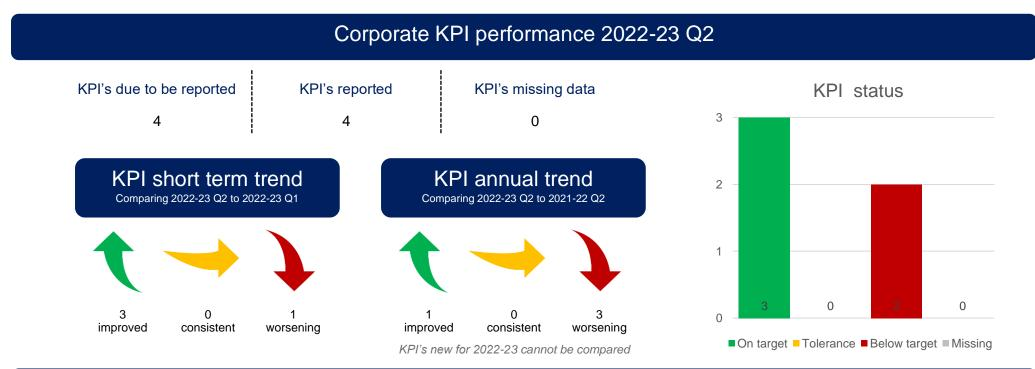
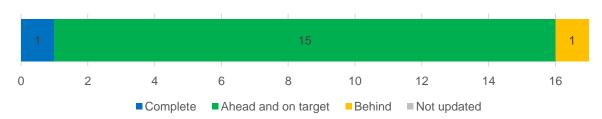


2022-23 Q2

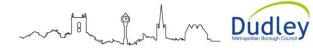


Directorate plan actions status 2022-23 Q2

Action status







Working as One Council in the historic capital of the Black Country



KPI scorecards 2022-23 Q2

Dudley the safe and healthy borough	2021-22	2 2022-23 financial year						
Performance indicator	Qtr. 2 outturn	Qtr. 1 outturn	Qtr. 2 outturn	Target	Score	Short term trend	Annual trend	Benchmarking comparator data
PI 1441 Air Quality completed in actions in accordance with the timetable in the approved Air Quality Action Plan	100%	97.7%	98.9%	75%	*	7	2	
PI 2257 Value of savings made by prevention (intervention) to the people of Dudley (Scams Team)	£410,400	£135,000	£6,000	£150,000		Я	N	Local measure
PI 2074 Proportion of premises in the borough that are broadly complaint with food hygiene law (star rating of 3 or more).	86.6%	89.5%	92.9%	90%	*	7	7	
PI 2260 Percentage smoking at time of delivery (Dudley residents)	6.8%	11.5%	8.4%	9%	*	7	N	Local Measure

Performance reporting

This dashboard shows top level figures from the Corporate Quarterly Performance Management Report.

The report is published via the website: <u>https://www.dudley.gov.uk/council-community/performance/</u>

Performance indicators and actions can be viewed via Spectrum: https://appsrvr4.dudley.gov.uk/spectrum

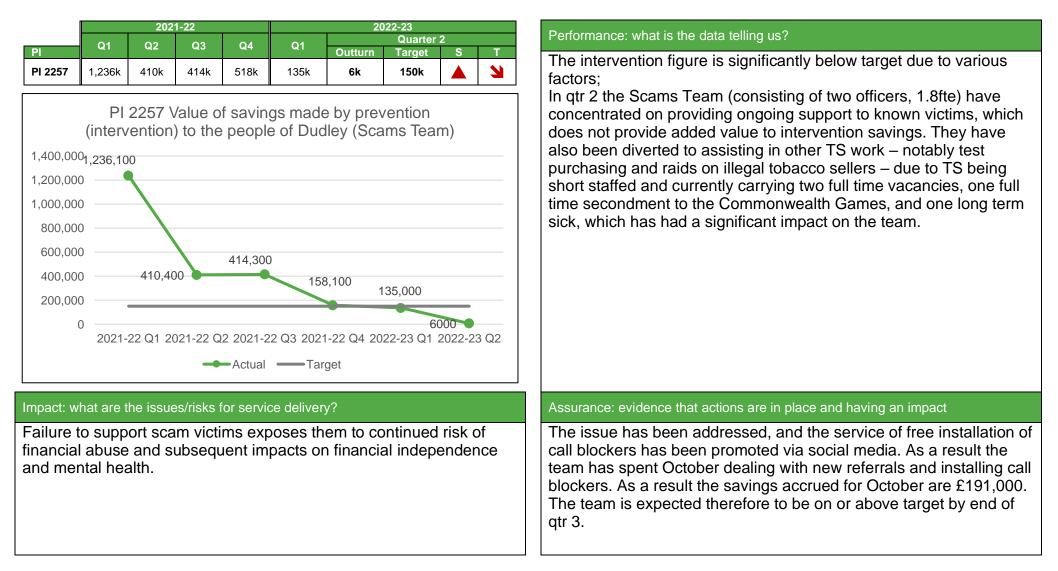






Exception reporting

PI 2257 Value of savings made by prevention (intervention) to the people of Dudley (Scams Team)





Working as One Council in the historic capital of the Black Country

